**INVESTIS** 

# FULL YEAR REPORT 2023

27 March 2024



#### Disclaimer

This communication contains specific forward-looking statements, beliefs or opinions, including statements with respect to objectives, which are based on current beliefs, expectations and projections about future events and assumptions of the management of Investis Holding SA ("Investis"), including, but not limited to statements including terms like "potential", "believes", "assumes", "expects", "forecast", "project", "may", "could", "might", "will" or formulations of a similar kind. In this communication, such forward-looking statements include, without limitation, statements relating to our financial condition, results of operations and business, performance or achievements and certain of our strategic plans and objectives. Such forward-looking statements are made on the basis of assumptions and expectations that Investis believes to be reasonable at this time, but may prove to be erroneous. Because these forward-looking statements are subject to risks and uncertainties, actual future results, the financial condition, the development or performance of Investis and/or its subsidiaries may differ materially from those expressed in or implied by the statements. Many of these risks and uncertainties relate to factors which are beyond Investis' ability to control or estimate precisely, such as future market conditions, currency fluctuations, the behaviour of other market participants, the actions of governmental regulators and other risk factors detailed in Investis' past and future filings and reports, including press releases, reports and other information posted on Investis' websites or in other form. Readers are cautioned not to put undue reliance on forward-looking statements which speak only of the date of this communication.

Investis disclaims any intention or obligation to update and revise any forward-looking statements, whether as a result of new information, future events or otherwise. It should be noted that past performance is not a guide to future performance. Please also note that interim results are not necessarily indicative of the full-year results. Rounding effects may occur. The representation of this financial information is based on hypothetical business events and facts and does not reflect Investis' actual asset, financial and income situation. The asset, financial and income situation of Investis in future financial statements and reports may substantially differ from the information provided herein. The reason for this is a string of factors, such as, for example, business developments, changes in the market, and in the legal, regulatory and/or economic framework, as well as amended accounting regulations. Persons requiring advice should consult an independent adviser and not treat the content of this communication as an advice relating to legal, taxation or investment matters.

This communication does not constitute an offer or an invitation for the sale or purchase of securities in any jurisdiction. This communication is neither an offering circular within the meaning of Article 652a of the Swiss Code of Obligations, nor a listing prospectus as defined in the listing rules of the SIX Swiss Exchange AG nor a prospectus under any other applicable laws.



## Agenda



Highlights of FY 2023



Market trends



Financial overview FY 2023



Outlook

Q & A

Annexes



## Highlights FY 2023

Strong operating performance and sustained cash flow generation – very low LTV at 26% Unchanged dividend of CHF 2.50 proposed

#### Group

- Top line growth +1.7% to CHF 232m despite the successful sale of eleven properties
- Net profit excluding revaluation effects at CHF 36m
   (2022: CHF 94m incl CHF 63m gain on the sale of the eleven properties)
- Unchanged dividend proposed fully earned by FFO
- Very solid capital structure

#### **Properties**

- Excellent like-for-like rental growth by +3.1%
- Vacancy rate further reduced to 0.9%
- Raise in discount rate to 2.97% from 2.74% per 31.12.2022
- Revaluation effect of CHF –47.7m

#### Real Estate Services

- Top line growth +4.7% through acquisitions and organically
- Positive impact of the acquisitions of Home Service and Aatest
- Excellent EBIT margin at 9.9%



## Agenda





Highlights of FY 2023



Market trends



Financial overview FY 2023



Outlook



Annexes



#### A very attractive location

Migration/
Demography



- Net immigration into CH for 2023 at a peak
- Growth of population in GE for 2023 +6'577 or +1.3% (+1.1% in 2022)
- Immigration expected to remain high

#### Construction activity



- Lowest portion of homeowners in CH i.e. highest portion letting vs buying
- Number of construction permits at its lowest
- 3'913 new homes built in GE (avg over the years at 2'200)

#### Regulations



 Tax regime for corporations in the Lake Geneva region remains among the most attractive in CH

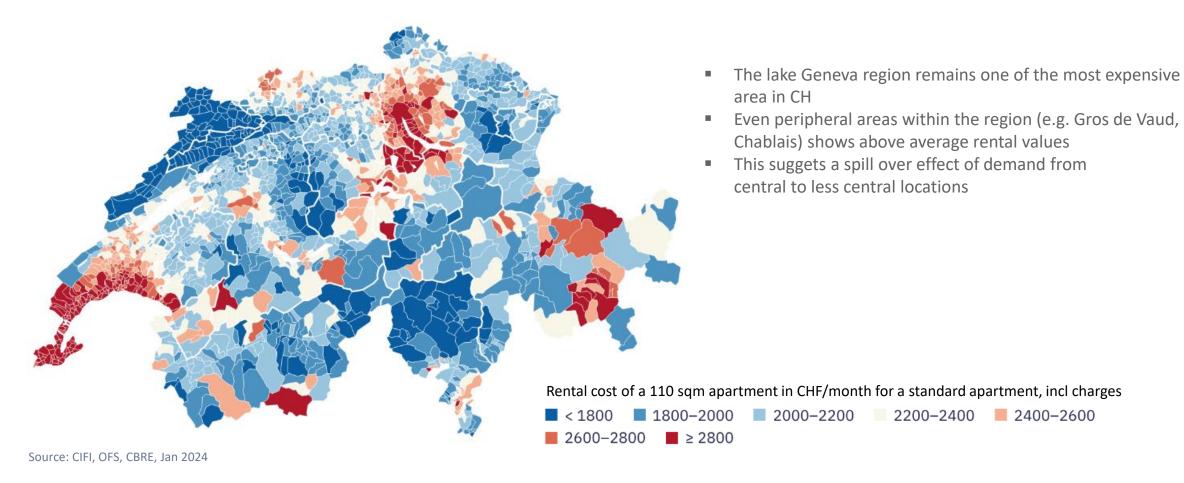
#### Capital Markets



- Lowered inflation rate in CH
- Further interest rate cuts expected during 2024

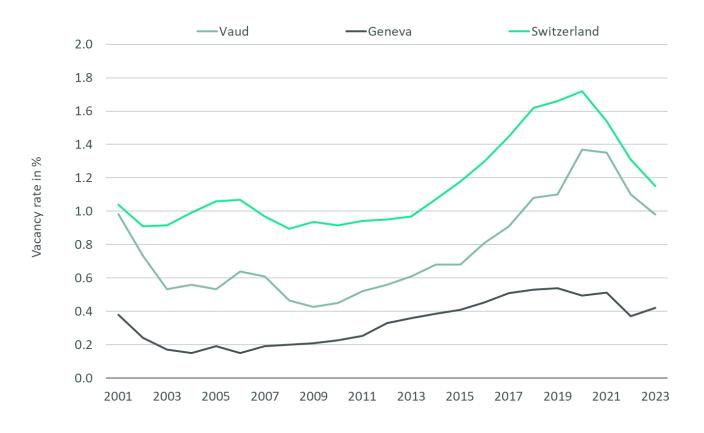


## Rental values mirrors supply scarcity in the region





#### Further decline in the residential vacancy rate in 2023

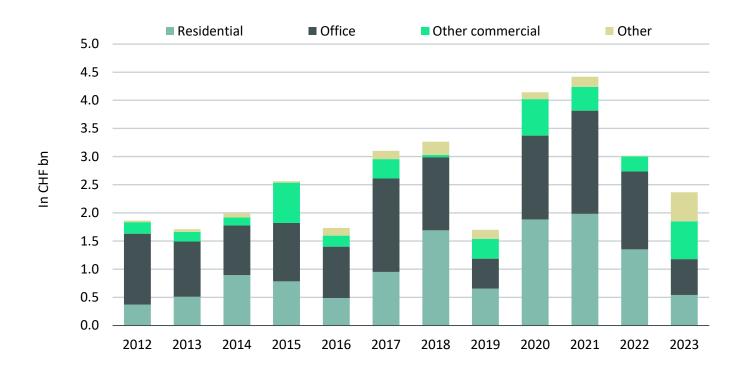


- The vacancy has fallen < the1.0% mark in the canton of Vaud as of June 2023
- The rate remains very low in the canton of Geneva, albeit unabated new construction activity
- The undersupply situation is mostly visible in the large cities: in the canton of GE overall, Lausanne and its agglomeration as well as along the Geneva lake (Nyon, Morges, Vevey)

Source: StatVD, OCSTAT, CBRE 2023



#### Subdued investment activity in Geneva in 2023

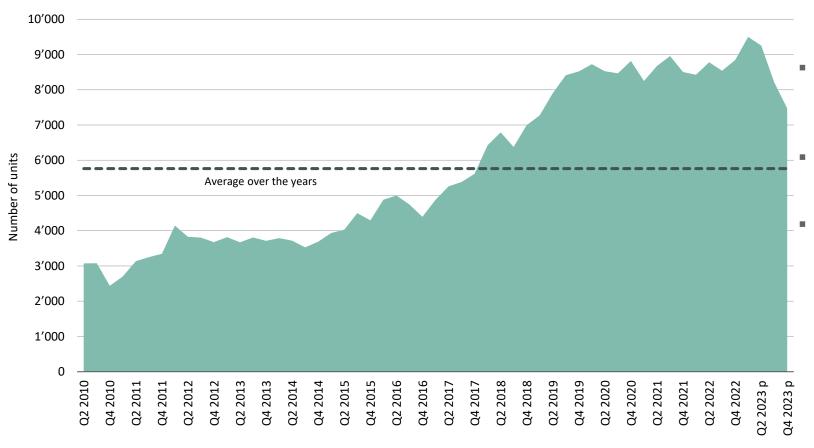


- Real estate transactions volume in Geneva has further decreased in 2023, specifically on the two main traditional sectors: the residential and the office markets.
- The approx. CHF 500 million sale-and-leaseback of the Hôpital de la Tour in Meyrin has boosted the other commercial market.

Source: CBRE, Registre foncier de Genève, January 2024



#### New construction activity in Geneva high on an average, however is not sufficient



Apartments under construction in Geneva represented approx 7,500 units in Q4 2023, i.e. Its lowest level in 5 years

Depite above-average construction activity, the vacancy rate has kept below 0.5%

Market absorbtion in the canton remains very quick due to the strong underlying demand fed by

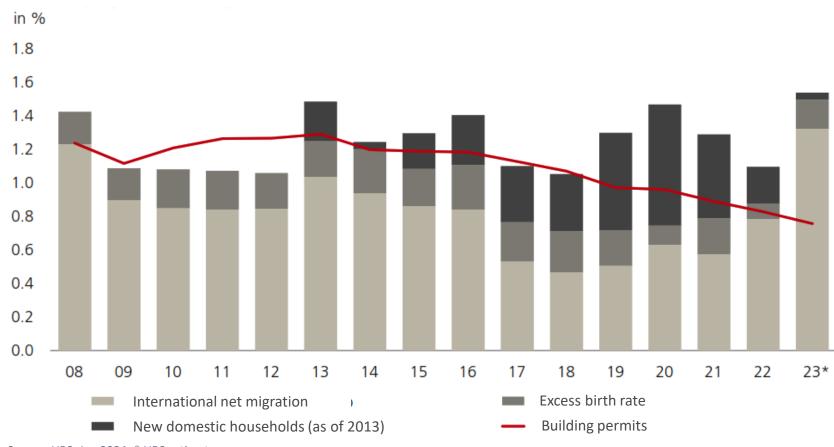
- internal demographic pressure
- immigration

Source: OCSTAT, CBRE March 2024



#### Real Estate Market in Switzerland

#### Residential demand

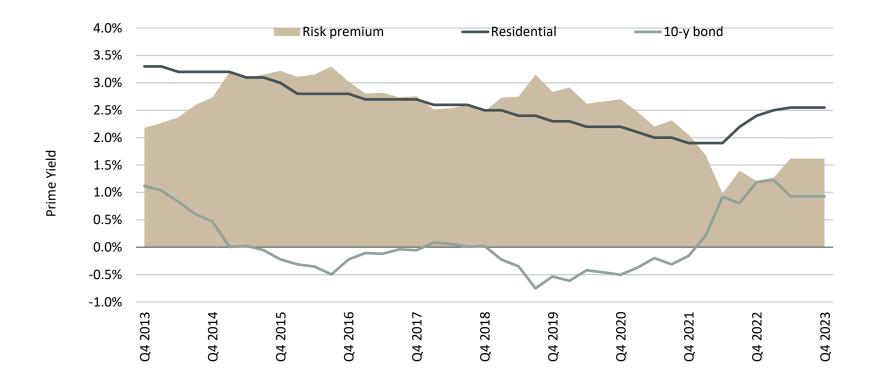


Source: UBS, Jan 2024, \* UBS estimate



#### Real Estate Market in Switzerland

## Residential yields are still trending upward Investors' activity could pick up from H2 2024 as further interest rates cuts are expected

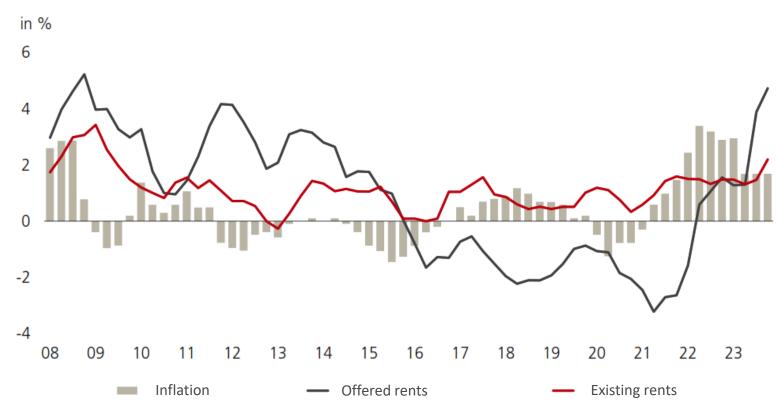


Source: CBRE, SNB, Jan 2024



#### Real Estate Market in Switzerland

#### Rents on the rise

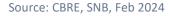


Source: UBS, Jan 2024



#### Market outlook: strong market fundamentals

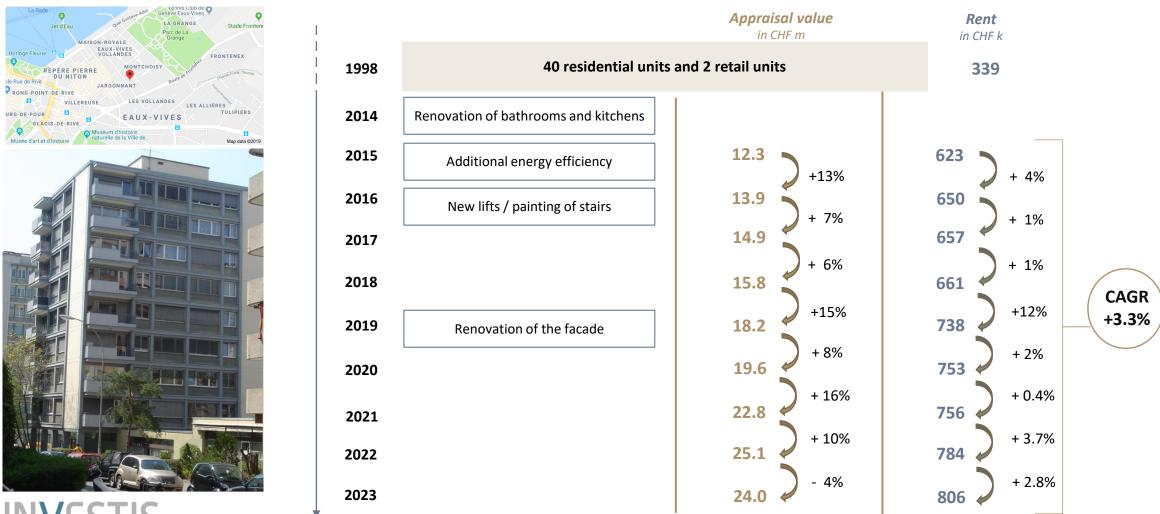
- The downward trend in the residential vacancy is expected to continue in 2024, as construction activity is by far not offsetting demographic growth, which remains unabated
- The cantons of Vaud and Geneva continue to show the lowest affordability ratio for home ownership in CH and therefore remains supportive of the renting activity
- According to WuestPartner, market rents in this region are expected to grow by 3.4% in 2024
- The rise of the "indice de reference" of 0.25% in December 2023 suggests further rental increase of approx. +3% in Q1 2024
- Swiss market fundamentals remain strong, especially in the Lake Geneva region
- Residential portfolios have proven more resilient than commercial and mixed portfolios overall





## Strategy: Buy and hold while improving tenant comfort

## Rue du Nant 30 – Geneva – Acquisition in December 1998





**REAL ESTATE GROUP** 

FULL-YEAR 2023 RESULTS - IR PRESENTATION - 27 MARCH 2024

## Investis' position in the Real Estate Market in Switzerland is unique

- Active in markets where there is a constant situation of undersupply
  - Low vacancy rates
- Focus on middle segment of the market no luxury homes
- Number of residential properties in city centers does not grow
- Highest demand
- Higher rental growth
- Highest average asking rents per square meter
- Fundamentals remain strong



Rue Charles-Cusin 10, 1201 Geneva Freshly renovated



## Agenda



Highlights of FY 2023



Market trends



Financial overview FY 2023



Outlook



Annexes



#### Excellent operating results and dividend earned operationally

#### NAV at CHF 92.00 per share excluding deferred taxes with regard to properties

#### Investis Group:

- Revenue of CHF 232m (FY 2022: CHF 228m) a 1.7% growth despite the sale of eleven properties
- EBITDA before revaluations/disposals at a remarkable CHF 50m (CHF 54m)
- Revaluation loss of CHF 48m (positive revaluation gains in H2 2023)
- Net result of CHF -5.4m (Net profit of CHF 152m high revaluation gains and gains on properties sold in 2022)
- Gross LTV low at 26.2% (21.2%)
- Equity ratio at a very strong 64%

#### Properties:

- Portfolio value at CHF 1,518m
- Like-for-like rental growth +3.1%
- Low vacancy rate at 0.9%

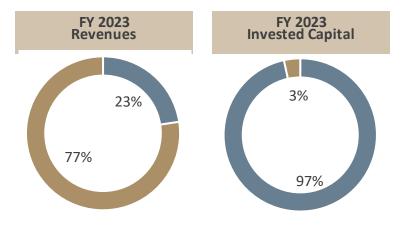
#### Real Estate Service:


- Revenue growth 4.7% to CHF 182m
- Excellent EBIT margin at 9.9% (10.6%)



## Investis Group: Overview on the excellent operating performance FY 2023

(CHFm)	FY 2023	Δ in %	FY 2022	FY 2021	FY 2020
Revenue	231.5	1.7	227.5	216.0	178.7
EBITDA before revaluations/disposals	50.1	-6.5	53.5	53.7	45.5
Income from revaluations	-47.7	n/a	67.2	184.1	79.4
Income from disposal of properties	0.2	-99.7	63.4	1.1	14.0
EBIT	-1.5	-100.8	180.4	235.1	136.2
Financial result	-2.7	11.3	-2.4	-1.2	-3.5
Income taxes	-1.2	-95.4	-26.1	-33.2	-19.1
Net result	-5.4	-103.6	151.8	200.7	113.6
Net profit excluding revaluation effect	35.5	-62.1	93.8	41.3	45.1







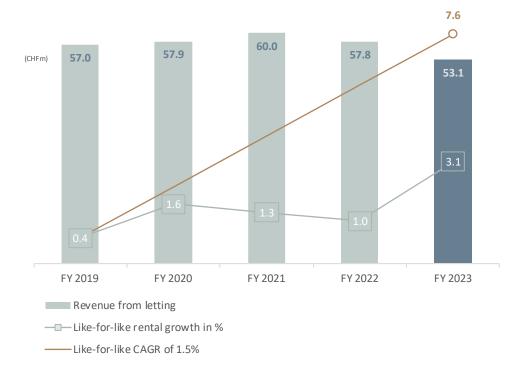
#### Properties: Excellent operating performance despite disposals in prior year

#### EBIT adversely affected by devaluation

(CHFm)	FY 2023	Δ in %	FY 2022	FY 2021	FY 2020
Revenue	53.1	-8.2	57.8	60.0	57.9
EBITDA before revaluations/disposals	33.7	-8.5	36.8	40.0	37.2
Income from revaluations / from disposal of properties	-47.5	-136.4	130.6	185.2	93.4
EBIT	-13.9	-108.3	167.3	225.1	130.6

- Like-for-like rental growth +3.1% (31.12.2022: +1.0%);
  - in residential +3.1%
- Yearly compound like-for-like rental growth of 1.5% over the last five years
- Lowered vacancy ratio to 0.9% (31.12.2022: 1.3%)
- Average real discount rate at 2.97% (31.12.2022: 2.74%) (nominal +1.0%)
- Gross rental income up to CHF 57.9m (CHF 53.9m at 31.12.2022)

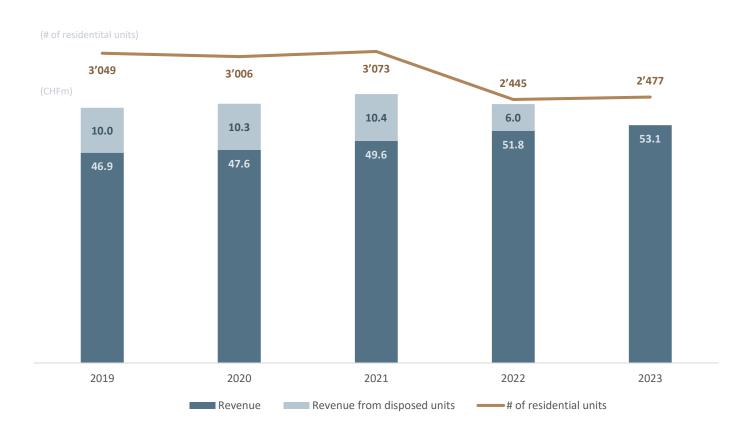
#### Revenue and like-for-like rental growth





## Properties: Visualisation of the rental income of the buildings sold in 2022

#### Contribution of the buildings sold over the past five years



#### 11 buildings sold in 2022

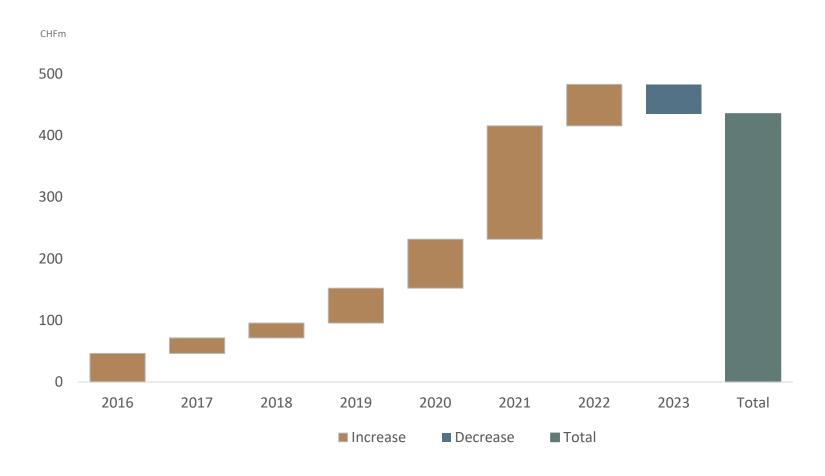
- Rental income CHF 10.4 (FY 2021)
- Rental income of CHF 6.0m (FY 2022)

- Gain on the sale CHF 63m (FY 2022)
- 20% above previous valuation



#### Properties: Positive revaluation effects over the years relativise this year's devaluation

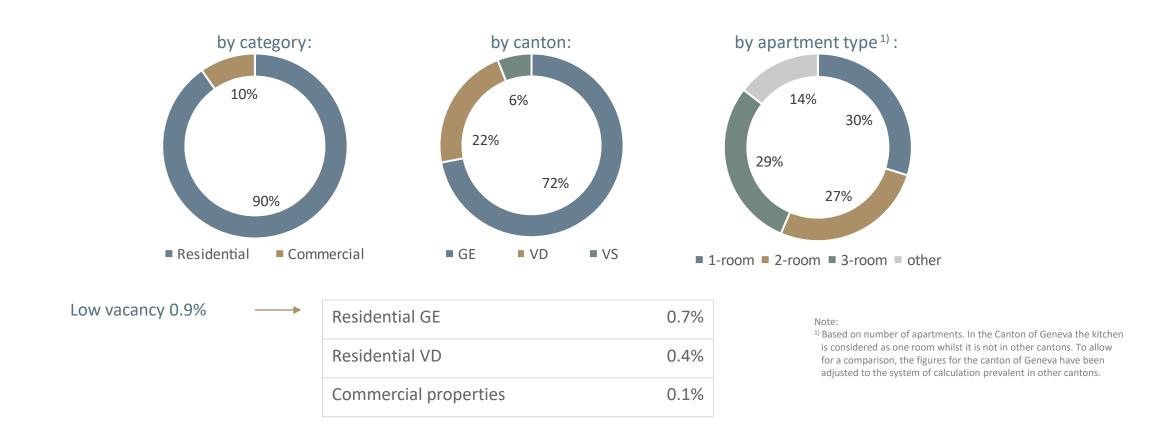
## Positive net revaluation gains of CHF 435m since the IPO





#### Properties: vacancy rate at lowest level

## Property Portfolio: 152 buildings – 2,477 residential units – value CHF 1,518m

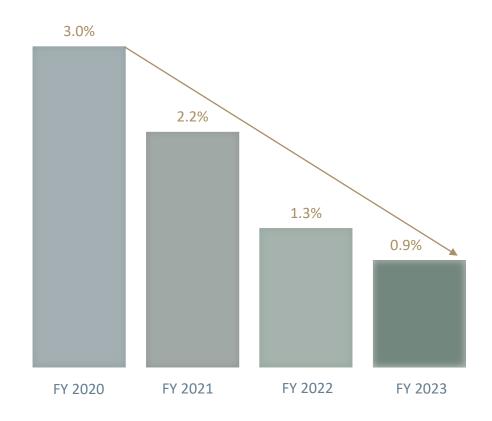


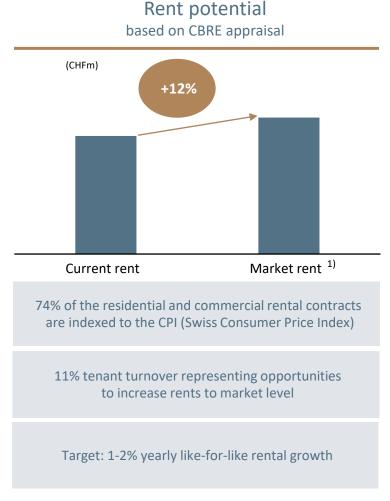


#### Properties: continuous reduction in vacancy rate

#### Rent potential remains double digit at 12% although 3.1% like-for-like rent increase in 2023

#### Evolution of the vacancy rate







Vote:

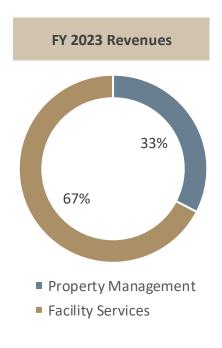
#### Real Estate Services: increased contribution to the Group's operating performance

#### Sustainable excellent EBIT margin

(CHFm)	FY 2023	Δ in %	FY 2022	FY 2021	FY 2020
Revenue	181.7	+4.7	173.5	159.8	124.6
EBIT	17.9	-2.5	18.4	14.9	10.8
EBIT margin	9.9%	n/a	10.6%	9.3%	8.6%



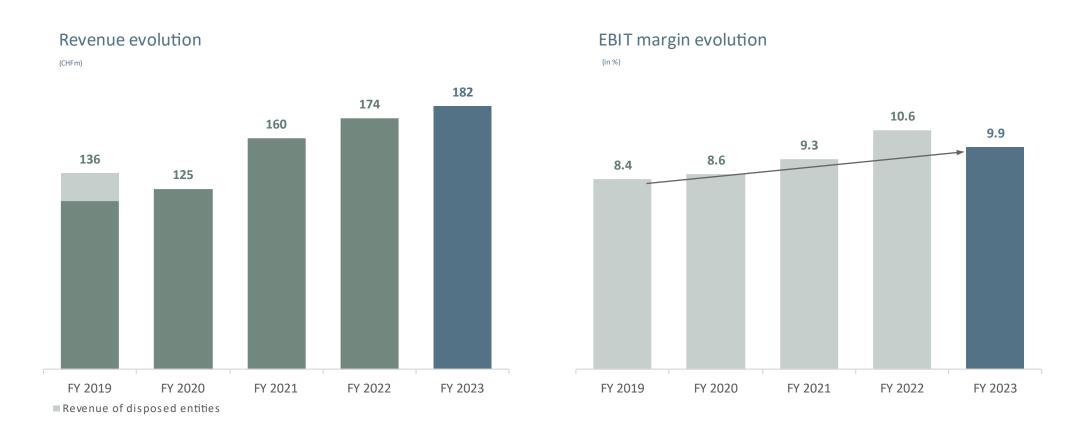
- Integration is well on track
- Rents under management at CHF 1.53 bln
- EBITDA contribution of the segment at around 40% (Group EBITDA before revaluations/disposals)





## Real Estate Services: development over the years

## Steady growth of top line and sustainable profitability





#### On a Group level: unchanged dividend of CHF 2.50

## Net profit excluding revaluation effect at CHF 35.5m despite fewer properties

(CHFm)	FY 2023	Δ in %	FY 2022	FY 2021	FY 2020
EBIT	-1.5	-100.8	180.4	235.1	136.2
Financial income	0.4	+3.9	0.4	3.2	0.5
Financial expenses	-3.1	+10.3	-2.8	-4.4	-4.0
EBT	-4.2	-102.4	178.0	233.9	132.7
Income taxes	-1.2	-95.4	-26.1	-33.2	-19.1
Income tax rate	-28.6%	n/a	14.7%	14.2%	14.4%
Net result	-5.4	-103.6	151.8	200.7	113.6
Net profit excluding revaluation effect	35.5	-62.1	93.8	41.3	45.1

- EPS at CHF -0.42 (CHF 11.90 in 2022)
- Net profit excluding revaluation effect in 2022 was heavily impacted by the gains on the sale of assets (CHF 93.8m in 2022)
- Dividend is earned with operating cash year-on-year



## Solid capital structure and increased investment power

## Strong balance sheet – continued low level of financial debt – LTV of 26%

Balance Sheet (CHFm)	31.12.2023	Δin %	31.12.2022	31.12.2021	31.12.2020
Cash and cash equivalents	4	+4.7	4	5	15
Properties portfolio	1′518	+0.7	1′508	1′735	1'490
Total assets	1'614	+1.0	1'597	1′821	1′556
Financial liabilities	397	+24.5	319	649	560
Deferred tax liabilities <sup>1)</sup>	141	-1.3	143	165	138
Shareholders' equity	1′033	-3.4	1′070	968	822

Debt structure (CHFm)	31.12.2023
Bonds	115
Private placement	35
Bank loans (Credit lines used)	247
Total Financial liabilities	397

Credit lines unused (CHFm)	134

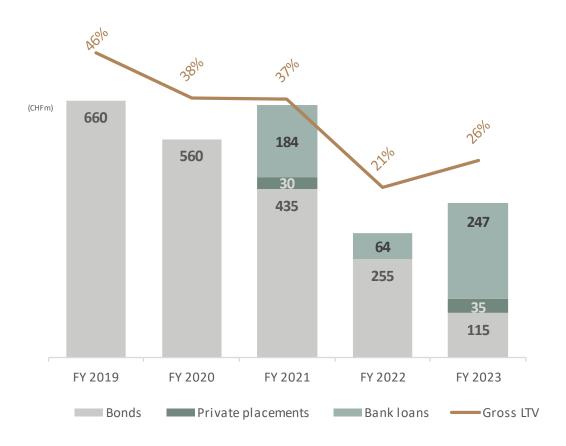
Gross LTV <sup>2)</sup>	26%	21%	37%	38%
Equity ratio	64%	67%	53%	53%
Average interest expense	0.86%	0.36%	0.41%	0.53%
Interest coverage ratio	18.1x	68.7x	17.2x	18.2x
Average maturity (in months)	4	13	14	17

Note: (1) Not discounted. (2) Interest-bearing financial liabilities over property portfolio.

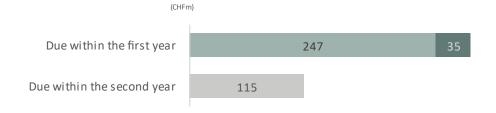


## Debt structure – all unsecured – no pledged properties

## Strategy of a low LTV of around 40% unchanged since IPO



#### Maturity of financial liabilities as at 31.12.2023





## Agenda



Highlights of FY 2023



Market trends



Financial overview FY 2023



Outlook

Q & A

Annexes



#### **ESG**

#### Responsible and sustainable action is anchored in the strategy

- Energetic consumption analysis monitored for the third consecutive year
- Focus on energetic renovations to improve CO² footprint of the buildings
- Since 2022 Investis has been participating in SSREI (Swiss Sustainable Real Estate Index) contributing in promoting transparency and comparability in the Swiss real estate market
- Over 90% of the portfolio is residential and mostly in city locations
- 1.8% of the total property portfolio, 63 apartments in the City of Geneva, is rented to Hospice Général the third single largest tenant (Social housing)
- Improving the comfort of the tenants through interior renovations



#### Outlook 2024

#### Residential properties market in CH has solid fundamentals

- Demand for residential properties in prime Swiss locations will remain healthy and strong
  - Net migration into Switzerland and especially into the Lake Geneva region remains an important driver and is expected to further grow (+98,851 for Switzerland in 2023 (Source: State Secretariat for Migration (SEM)) almost 20k higher than 2022)
  - The residential market is expected to be short of 50'000 apartments by 2026, especially in central locations (source: WP)
  - Construction activity continues to be restrained long approval procedures
- Manage the portfolio through targeted acquisitions
- Real Estate Services to be further developed with a consolidation of margins as well as further push on digitalisation
- Low debt, strong balance sheet, aiming at low funding costs



#### Why to invest in INVESTIS?

- Quality of the portfolio with well-maintained properties
- Largest listed residential property owner in the undersupplied Lake Geneva region
  - sustained demand, high return, low vacancies
  - continuous rent potential remains above 10%
  - low exposure in commercial properties  $\rightarrow$  lower cyclicality
- High barriers of entry for new market players in Investis' key markets
- Leading position in the Real Estate Services business across Switzerland
  - diversified business model with a focus on recurring, contract-based revenues
- Solid balance sheet conservative financing increased investment power
- Earned dividend with operating cashflow
- Experienced and proven management



## Agenda



Highlights of FY 2023



Market trends



Financial overview FY 2023



Outlook

Q&A

Annexes



## **INVESTIS**

THANK YOU FOR YOUR ATTENTION



# Investis Group is a leading Swiss residential property company in the Lake Geneva region and a national Real Estate Services provider



#### Strategy and investment policy

- Focus on residential properties in GE and VD
- Buy and hold
- Growth through realisation of rent potential
- Expansion of portfolio through targeted acquisitions
- Continuous reduction on developments
- Profitable revenue growth in both activities
- Focus on institutional clients
- In PM: Focus on national recurring services
- In FS: Growth through organic and targeted bolt-on acquisitions



## Fundamental business strengths

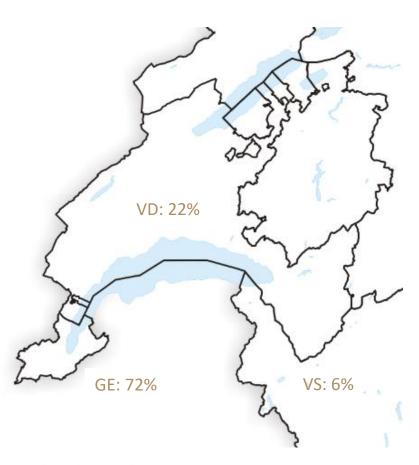
## Value proposition

PROPERTIES REAL ESTATE SERVICES			
Pure Swiss player			
Stable financing and financial flexibility to take advantage of market opportunities			
Established position with high barriers to	o entry and differentiated success factors		
Highly entrepreneurial management wit	h a track record of value creating growth		
Attractive and stable return profile			
Largest listed residential portfolio in the Swiss market	Nationwide service with own local offices in both activities		
Robust and well-maintained portfolio focused on the Lake Geneva region – first class location quality	Top-tier Property Management activity with largest diversified customer base of institutional clients		
Low vacancy rates	Leading Facility Services activities		
Value creation through execution on rent upside potential	Digitalisation leads to greater efficiency — enhanced quality and innovative products		



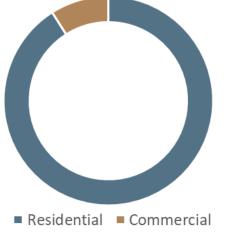
## Very focused and attractive portfolio around the Lake Geneva

## Strategy buy and hold – continuous realisation of rent upside potential



#### Focus is on:

- Residential
  - 90% Residential
  - 10% Commercial



- Lake Geneva region
- Middle segment (no luxury apartments)
- Low vacancy rates



#### Real Estate Services: active nationwide with well-known brands



#### Focus on two Activities and two national brands for

## PROPERTY MANAGEMENT Property management Co-ownership associations Center management Letting management Brokerage Construction management PRIVERA For spaces and people Property Management Facility Services

#### **FACILITY SERVICES**

- Caretaking services
- Cleaning services
- Building technology
- Technical services
- Concierge services
- Façade cleaning
- Clean room competence center
- Asbestos analysis















## Property Management – focused on recurring contracts



#### **FACTS**

years in business

550
customers
branches across Switzerland
5
FTE
business lines





## Facility Services – hauswartprofis/conciergepro ....





**FACTS** 

3,800 13

customers

branches across Switzerland

years in business

FTE





## Facility Services – rohr ag ....

# rohrage

garantiert sauber.

#### **FACTS**

years in business

9,000

customers

440

FTE

8

branches across Switzerland

3





## Facility Services – home service ....



#### **FACTS**

years in business

1,500 3 customers

FTE

branches across Switzerland





## Facility Services – analysis LAB

# analysis

#### **FACTS**

years in business

300

customers

25

FTE

10

branches across Switzerland

8





## Facility Services – aatest



**FACTS** 

years in business

2,000 customers

FTE

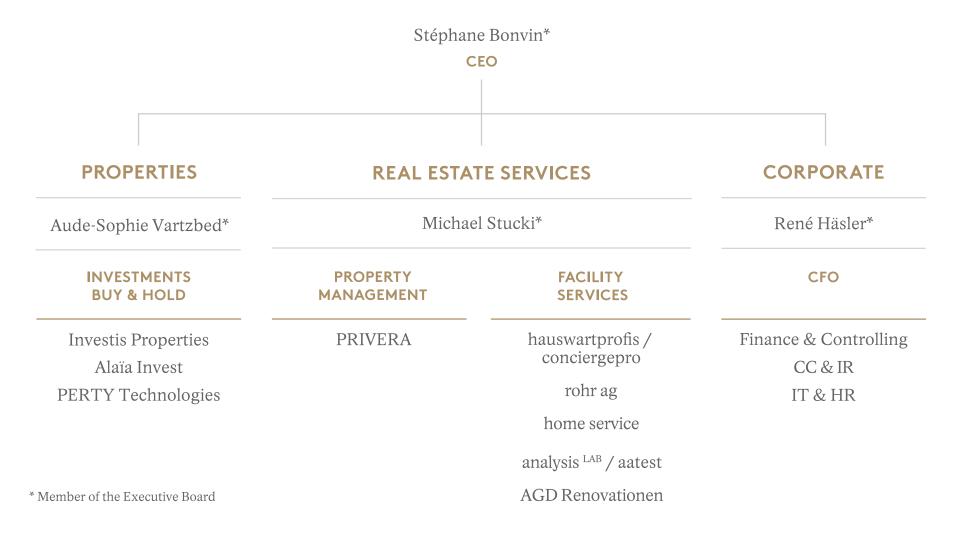
business lines

branch





#### Organisation





## **INVESTIS**

THANK YOU FOR YOUR ATTENTION

